## Product data sheet Characteristics

# ATS22D17Q

soft starter-ATS22-control 220V-power 230V(4kW)/400...440V(7.5kW)





#### Main

Main		Š
Range of product	Altistart 22	-
Product or component type	Soft starter	7
Product destination	Asynchronous motors	
Product specific application	Pumps and fans	
Component name	ATS22	
Network number of phases	3 phases	;;;;;;;;;;;;;;;;;;;;;;;;;;;;;;;;;;;;;;
[Us] rated supply voltage	230440 V - 1510 %	
Motor power kW	7.5 kW 400 V 4 kW 230 V 7.5 kW 440 V	44 40 10 10 10 10 10 10 10 10 10 10 10 10 10
Factory setting current	14.8 A	
Power dissipation in W	39 W for standard applications	
Utilisation category	AC-53A	
Type of start	Start with torque control (current limited to 3.5 ln)	4
IcL starter rating	17 A connection in the motor supply line for standard applications	
IP degree of protection	IP20	<u>.</u>

## Complementary

Assembly style	With heat sink	
Function available	Internal bypass	-
Supply voltage limits	195484 V	
Supply frequency	5060 Hz - 1010 %	
Network frequency	4566 Hz	
Device connection	To the motor delta terminals In the motor supply line	
[Uc] control circuit voltage	230 V -1510 % 50/60 Hz	
Control circuit consumption	20 W	F
Discrete output number	2	

Discrete output type	Relay outputs R1 230 V running, alarm, trip, stopped, not stopped, starting, ready C/O Relay outputs R2 230 V running, alarm, trip, stopped, not stopped, starting, ready C/O
Minimum switching current	100 mA 12 V DC relay outputs
Maximum switching current	5 A 250 V AC resistive 1 relay outputs 5 A 30 V DC resistive 1 relay outputs 2 A 250 V AC inductive 0.4 20 ms relay outputs 2 A 30 V DC inductive 7 ms relay outputs
Discrete input number	3
Discrete input type	Logic LI1, LI2, LI3 5 mA 4.3 kOhm
Discrete input voltage	24 V <= 30 V
Discrete input logic	Positive logic LI1, LI2, LI3 < 5 V and <= 2 mA > 11 V >= 5 mA
Output current	0.41 lcl adjustable
PTC probe input	750 Ohm
Communication port protocol	Modbus
Connector type	1 RJ45
Communication data link	Serial
Physical interface	RS485 multidrop
Transmission rate	4800, 9600 or 19200 bps
Installed device	31
Protection type	Phase failure line Thermal protection starter Thermal protection motor
Marking	CE
Type of cooling	Forced convection
Operating position	Vertical +/- 10 degree
Height	265 mm
Width	130 mm
Depth	169 mm
Product weight	7 kg
Power range	711 kW at 380440 V 3 phases 46 kW at 200240 V 3 phases
Motor starter type	Soft starter

### Environment

Electromagnetic compatibility	Conducted and radiated emissions level A IEC 60947-4-2 Damped oscillating waves level 3 IEC 61000-4-12 Electrostatic discharge level 3 IEC 61000-4-2 Immunity to electrical transients level 4 IEC 61000-4-4 Immunity to radiated radio-electrical interference level 3 IEC 61000-4-3 Voltage/Current impulse level 3 IEC 61000-4-5	
Standards	EN/IEC 60947-4-2	
Product certifications	CCC CSA UL C-Tick GOST	
Vibration resistance	1.5 mm 213 Hz EN/IEC 60068-2-6 1 gn 13200 Hz EN/IEC 60068-2-6	
Shock resistance	15 gn 11 ms EN/IEC 60068-2-27	
Noise level	45 dB	
Pollution degree	Level 2 IEC 60664-1	
Relative humidity	<= 95 % without condensation or dripping water EN/IEC 60068-2-3	
Ambient air temperature for operation	-1040 °C without derating > 40< 60 °C with current derating 2.2 % per °C	
Ambient air temperature for storage	-2570 °C	
Operating altitude	<= 1000 m without derating > 1000< 2000 m with current derating of 2.2 % per additional 100 m	

#### Offer Sustainability

Sustainable offer status	Green Premium product						
RoHS (date code: YYWW)	Compliant - since 0938 - Schneider Electric declaration of conformity	Compliant - since 0938 - Schneider Electric declaration of conformity					
	Schneider Electric declaration of conformity						
REACh	Reference not containing SVHC above the threshold						
	Reference not containing SVHC above the threshold						
Product environmental profile	Available						
	Product environmental						
Product end of life instructions	Available						
	☑End of life manual						

#### Contractual warranty

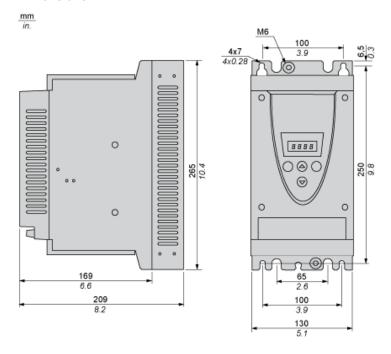
Warranty period	18 months

# Product data sheet Dimensions Drawings

# ATS22D17Q

#### Frame Size A

#### Dimensions



#### **Precautions**

#### Standards

The Altistart 22 soft starter is compliant with pollution Degree 2 as defined in NEMA ICS1-1 or IEC 60664-1.

For environment pollution degree 3, install the Altistart 22 soft starter inside a cabinet type 12 or IP54.

#### **DANGER**

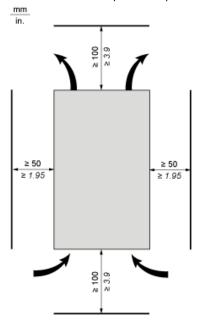
HAZARD OF ELECTRIC SHOCK, EXPLOSION, OR ARC FLASH

ATS22 soft starters are open devices and must be mounted in a suitable enclosure.

Failure to follow these instructions will result in death or serious injury.

#### Air Circulation

Leave sufficient free space to help the air required for cooling purposes to circulate from the bottom to the top of the unit.



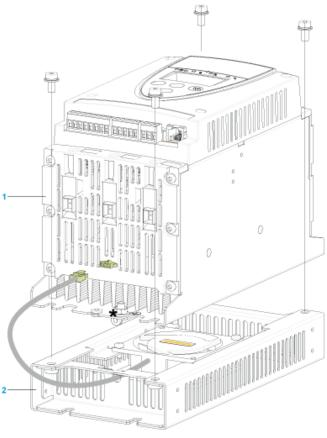
#### Overheating

To avoid the soft starter to overheat, respect the following recommendations:

- Mount the Altistart 22 Soft Starter within ± 10° of vertical.
- Do not locate the Altistart 22 Soft Starter near heat radiating elements.
- Electrical current through the Altistart 22 Soft Starter will result in heat losses that must be dissipated into the ambient air immediately surrounding the soft
- If several soft starters are installed in a control panel, arrange them in a row. Do not stack soft starters. Heat generated from the bottom soft starter can as

## Mounting

## Connection Between the Fan and the Altistart 22 Soft Starter



- Altistart 22 Soft Starter
- Fan

# Product data sheet Mounting and Clearance

# ATS22D17Q

# Wall mounted or Floor-standing Enclosure with IP 23 Degree of protection

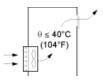
#### Introduction

To help proper air circulation in the soft starter, grilles and forced ventilation can be installed.

#### Ventilation Grilles

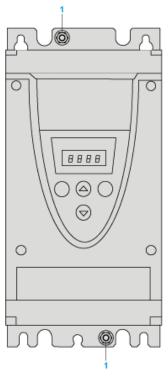


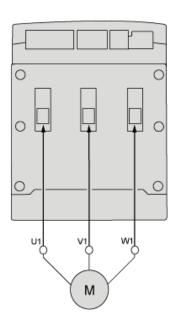
#### Forced Ventilation Unit



#### **Power Terminal**

#### Cage Style





1 Ground connection

#### Power connections, minimum and maximum wiring capabilities, tightening torque

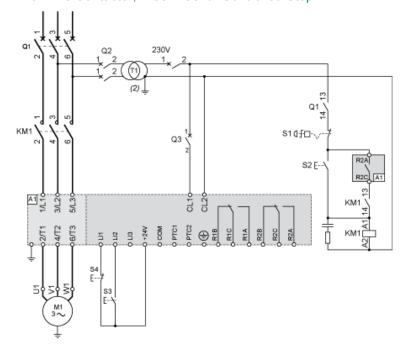
			IEC cable	UL cable
Power supply and output to motor	Size/gauge	min	2.5 mm	12 AWG
max	16 mm	4 AWG		
Tightening torque	min	3 N.m	26.25 lb.in	
max	3 N.m	26.25 lb.in		•
Strip length		10 mm	0.4 in.	

#### Power connections, minimum required wiring section

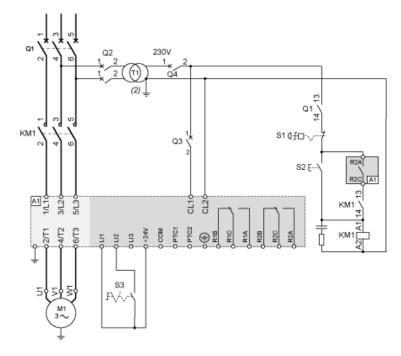
IEC cable mm² (Cu 70°C/158°F) (1)	UL cable AWG (Cu 75°C/167°F) (1)
2.5	10

## 230 Vac control, logic Inputs (LI) 24 Vdc, 3-wire control

## With Line Contactor, Freewheel or Controlled Stop



## 230 Vac control, logic Inputs (LI) 24 Vdc, 2-wire control,freewheel stop

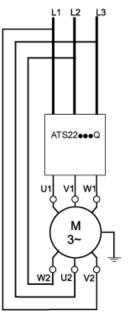


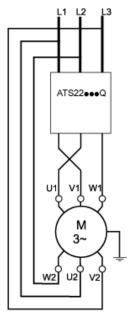
#### Connection in the motor delta winding in series with each winding

#### Wiring

ATS22 soft starters connected to motors with the delta connections can be inserted in series in the motor windings.

The following wiring requieres particular attention. It is documented in the Altistart 22 Soft start - soft stop unit user manual. Please contact Schneider Electric commercial organisation for further informations.





#### Example

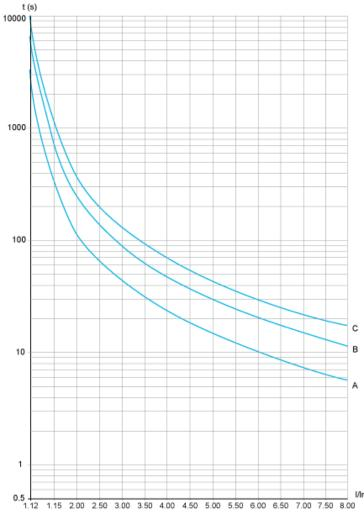
A 400 V - 110 kW motor with a line current of 195 A (nominal current for the delta connection). The current in each winding is equal to 195/1.5 or 130 A. The rating is determined by selecting the soft starter with a permanent nominal current (ICL) just above this current.

# Product data sheet Performance Curves

# ATS22D17Q

#### Motor Thermal Protection - Cold Curves

#### Curves



A Class 10 B Class 20

C Class 30

#### Trip time for a Standard Application (Class 10)

3.5 ln 32 s

#### Trip time for a Severe Application (Class 20)

3.5 ln

63 s

## Trip time for a Severe Application (Class 30)

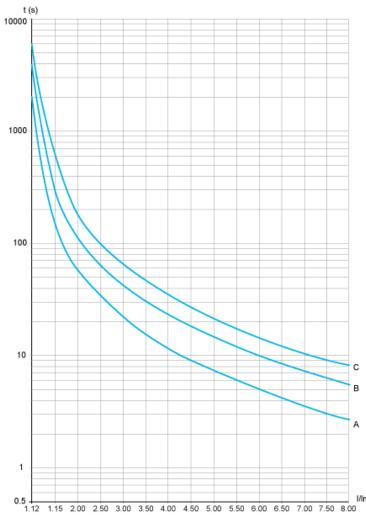
3.5 ln	
95 s	

# Product data sheet Performance Curves

# ATS22D17Q

#### Motor Thermal Protection - Warm Curves

#### Curves



A Class 10

B Class 20

C Class 30

#### Trip time for a Standard Application (Class 10)

3.5 ln 16 s

#### Trip time for a Severe Application (Class 20)

3.5 ln

32 s

Trip time for a Severe Application (Class 30)

3.5 ln	
48 s	

## Our Proposal: Circuit Breaker + Contactor + Soft Starter for Motor Power 7,5 kW and 400 VAC

Motor Power (kW)	lcu (kA)	Breaker	Contactor (*)	Motor Starter
7,5	50			
		GV3L25	LC1D18P7	ATS22D17Q

Non contractual pictures.

(*) You can select the contactor proposed or variants. Please consider examples hereafter or follow the link to the complete offer.											
Motor Power	Coil voltage		24	48	110	115	220	)	230	400	Other
kW	VAC - 50	/60 Hz									
7,5	LC1D18		B7	E7	F7	FE7	M7	7	P7	V7	Complete Offer
Motor Power Coil voltage						24		48		Other	
kW		VDC - U 0.751.25 Uc									
7,5	7,5 LC1D18		BD	BD ED			Complete Offer				
Motor Power Coil voltage			24 110			Other					
kW		Low Consumption									
		VDC - U 0.81.25 Uc									
7,5		LC1D18		BL	BL FL		Complete Offer				